# **READING & OUTLINING A SOLICITATION**

JANUARY 25, 2023

## WHAT DO YOU MEAN, "SOLICITATION?"

# "to ask or request"

Solicitations are used to announce opportunities in a way that ensures fair competition.

### What is a solicitation?

- A solicitation is an announcement of an opportunity for funding published by an external funder.
- Announcements are produced by many types of funders (public and private) for many purposes (research, teaching/training, outreach).
- Every solicitation is different formats, titles, numbering systems, and categories.
- Level of detail will vary depends on the funder and purpose of the opportunity.
- There is a hierarchy for the "rules." Code of Federal Regulations > Statutory Authority > Agency Guidance > Solicitation



- PA Program Announcement
- APS Annual Program Statement
- FOA Funding Opportunity Announcement
- RFP Request for Proposals
- RFA Request for Applications
- NOFO Notice of Funding Opportunity
- NOSA Notice of Solicitation of Applications
- BAA Broad Agency
   Announcement ("Parent"
   Announcement)
- NOT Notice or Announcement (NSF Dear Colleague Letter)
- "Solicitation" or "Call"

Unsolicited Opportunities (still have guidance!)



### GUIDANCE VS. SOLICITATION

### Remember the hierarchy of "rules."

Code of Federal Regulations – Federal regulation for administration of public funds

Statutory Authority - Legislative mandate authorizing use of the funds for the intended purpose

Agency Guidance – Funder's administrative, management, and application information

Solicitation – Instructions and information for the specific funding opportunity

Regardless of the specific program or solicitation, a proposal must also meet the requirements set forth in the agency's **guidance**. These materials serve as the foundation for most or all of an agency's funding mechanisms. Get to know how the guidance materials are organized and make them easily accessible.

You should defer to the guidance as the authority, but the solicitation for specificity.




https://grants.nih.gov/grants/policy/nihgps/nihgps.pdf



https://nifa.usda.gov/grants/regulations-and-guidelines/policy-guide#main-content



https://www.ojp.gov/sites/g/files/xyc kuh241/files/media/document/DOJ\_ FinancialGuide.pdf



https://www.nsf.gov/pubs/policydocs/pappg22\_I/nsf22\_I.pdf



https://www2.ed.gov/policy/fund/reg/edgarReg/edgar.html

### WHY DO WE READ THEM?

RFPs aren't just "the instructions." They can be used as a tool to help with the strategic design of your project and proposal. This is just one of many reasons it is so important to start early.

\*if you become aware of the opportunity too late to do a good job, investigate when it might roll out again and be prepared early!

We read an RFP to guide and inform the preparation of a response.

- I. Identify the funder's purpose and priorities
- 2. Identify issues of compliance with the funder's regulations
- 3. Identify the required application structure and process



## BEGIN WITH THE END IN MIND

Reading and analyzing a solicitation using these steps will help you produce an **outline** of the elements required for your proposal which...

- Reflects the purpose of the funder,
- Is responsive to the stated review criteria,
- Is formatted correctly,
- Is compliant with agency requirements.



### **GETTING STARTED**

### Some tips:

- Your level of familiarity or experience with the agency will determine how you approach an RFP particularly for those 100+ page solicitations!
- Your role in the proposed project will affect how you read the RFP.
  - Pls/PDs are interested in technical content.
  - Research Administrators are interested in structure and compliance
  - Subawardees or consultants may be interested in scope and project design (depending on level of involvement)
- Try going "old school" and using highlighters, sticky tabs; approach the preparation tasks with the same gusto as the proposal.
- Print and mark a hard copy but keep your digital copy handy you will need and use it more than you think.







2. DECISIONS



3. DEADLINES



4. DEAL-BREAKERS

### Eligibility

- Organizational
  - Type of institution,
  - Required partnerships/consortia,
  - Limit on number of submissions,
  - Previous or sequential funding recipient
- Individual
  - Career status/appointment,
  - Limit of submissions per role,
  - Citizenship,
  - Ability to commit required FTE

#### C. Eligibility Information

- 1. Eligible Applicants
  - As provided in 10 U.S.C. § 2362, eligibility for this competition is open only to "covered educational institutions," which are defined as:
  - institutions of higher education eligible for assistance under Title III or V of the Higher Education Act of 1965 (20 U.S.C. 1051 et seq.); or
  - c. accredited post-secondary minority institutions.
  - d. Eligible applicants include community colleges or other 2-year degree granting institutions meeting the definition of a "covered educational institution."
  - e. Eurollments, accreditation, and other factors may affect an institution's eligibility in any given year. With the exception of HBCUs and Tribal Colleges and Universities (TCUs), an institution must apply to the Department of Education (DoEd) each year for Title III or Title V eligibility in order to meet the eligibility criterion above. A recent copy of the DoEd letter that certifies the institution's eligibility for Title III or Title V assistance must be included with each application submitted under this FOA. The eligibility letter will not be included in the page limitation of the application (see Section II.D.2.c. below).

#### 3. Other

a. Faculty and/or post-doctoral associates at the applicant institution may participate in the project and assist the PI as co-PI or in another capacity. HBCUs/MSIs applying under this FOA may propose collaborations with up to two degree-granting Institutions of Higher Education (IHE). Collaborations with entities other than degree-granting IHEs are not permitted. Any proposed collaborations with IHEs should be explained in the narrative as well as in the budget justification.

Applicants must meet each of the following criteria:

- Have a Ph.D. for no more than five years from the application deadline or be expected to complete all the
  doctoral degree requirements by program start date.
- . Have U.S. citizenship or Lawful Permanent Resident (LPR) status at the time of application.
- Be available to start by January 30, 2019. Exceptions to this requirement may be considered for applicants with previous commitments. Contact ORISE for additional information.

#### Other important Information:

 If you are currently enrolled in a Ph.D. program and planning to complete the degree requirements by January 30, 2019, you must have the graduate dean, registrar, or other authorized university official provide a signed statement that all requirements for the doctorate degree are expected to be met by January 30, 2019. You may not begin until all degree obligations have been met.

### NIH ESI Info

https://grants.nih.gov/policy/early-investigators/index.htm

### Limit on Number of Proposals per Organization:

- Eligible IHEs can submit one proposal to IT-Preliminary, Adaptation, OR Catalyst. IHEs can also be a partner on one or more Partnership proposals.
- Eligible Non-profit, non-academic organizations can submit one proposal to the Adaptation competition and be a partner on one or more Partnership proposals.
- IHEs and non-profit, non-academic organizations may be partners on multiple ADVANCE Partnership proposals in the same competition but can be the lead organization only on one Partnership proposal in the same competition.

### **Decisions**

- Track or Type
  - Multiple offerings of scope or budget
  - Sequential stages
- Key Players
  - If there are required partners, will you be able to secure their commitment in time?
  - Missing capacity?

### C. Proposal Category

This solicitation will support projects in two categories:

FW-HTF Planning Grants (FW-HTF-P): FW-HTF-P are intended to stimulate research capacity through multidisciplinary team-building and the development of high-impact, fundamental research concepts. FW-HTF-P are appropriate for supporting a range of planning activities intended to foster a convergent research team that can effectively integrate multiple disciplinary perspectives, explore the work context and build collaborations with relevant stakeholders, and hone research gaps, questions, and hypotheses. Activities within scope include but are not limited to, travel, multidisciplinary workshops, stakeholder meetings, data collection, preliminary experiments, and pilots. At the conclusion of the Planning Grant, researchers should be prepared to pursue a well-defined research agenda responsive to FW-HTF. Each award will provide support for a period of one year and with a total budget not exceeding \$150,000.

FW-HTF Research Grants (FW-HTF-R): FW-HTF-R must advance fundamental understanding of the human-technology partnership in the context of future work, describing potential improvements to work, workplaces, workforce preparation, and work outcomes for workers and society. FW-HTF-R proposals should pursue knowledge, techniques, and expertise from multiple fields and sectors to create new and expanded frameworks for addressing the research goals. The proposal should describe the symbiosis within the multidisciplinary team, including stakeholders in the work context, and how the team will collaborate to illuminate the technological, human, and larger societal dimensions of the future of work and the implications of deploying pervasive, intelligent, and autonomous systems at the human-technology frontier.

Medium FW-HTF-R awards will provide support for a period of up to 3 years, with a total budget request not exceeding \$1,500,000. Large FW-HTF-R awards will provide support for a period of up to 4 years, with a total budget request between \$1,500,001 and \$3,000,000.

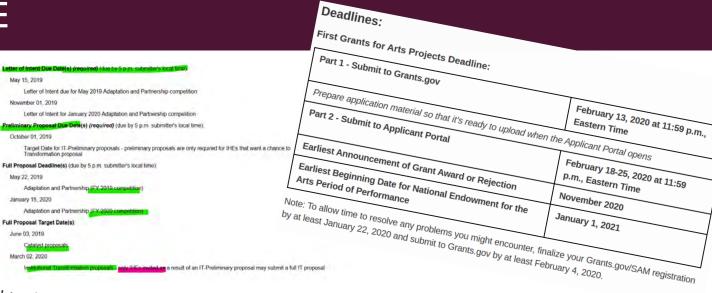
The underlying assumption of this topic is that variation in choice programs and policies among states and districts can be used to identify programs and policies better supporting success for disadvantaged students. As a result, the School Choice Center's work will require partnering with education agencies. Collaborations will be necessary for primary data collection and analysis (and in some cases, for the reanalysis of secondary data) and to test improvements in choice programs and policies. The Institute also seeks deeper collaborations that will allow for substantive discussions between researchers and agency practitioners on determining the key choice programs and policies to be examined, ways to improve them, and the piloting and testing of improvements. The Institute is not requiring formal researcher-practitioner partnerships to be in place as part of your application (though they can be included if in place) but expects that your application will include the support of spine education agencies to carry out the focused program of research and that you will have a plan to identify any additional education agencies that are expected to take part in the focused program of research.

The School Choice Center is expected to provide national leadership and outreach that will:

- Bring together researchers from outside the Center doing related work on school choice as well
  as the practitioners and policymakers implementing choice options (e.g., state and local
  jeducation agencies, other public agencies, choice school operators) in order to:
  - Inform researchers and education agencies of the ongoing research and practice occurring regarding choice options.
  - Provide constructive comment on the research being carried out by the Center.
  - o Foster collaborations and encourage joint research.
- · Broadly disseminate findings to researchers, policymakers, practitioners, and the public.

### **Deadlines**

- "Drop Dead" date
  - Agency deadline for submission by AOR
  - Vary by track or program
  - LOI or pre-proposal/concept note required
  - Consider internal deadlines for your team and partners
- Interim tasks
  - Registrations, approvals for systems and platforms
  - Required credentials
  - Method of submission
- Cycle/forecast
  - Next opportunity



	Step	Complete?
Use Internet Explorer 11 or later version.		П
1.	Obtain a DUNS number (Data Universal Numbering System)/Confirm DUNS number. (Call Dun and Bradstreet at 866-705-5711 to obtain a DUNS number or apply at <a href="www.dnb.com">www.dnb.com</a> ) Apply for your DUNS number first; you cannot complete any of the steps below without it. The process can take up to 5 business days to obtain the DUNS number.	п
2.	Register with SAM database/Confirm SAM number. SAM registration and renewal can take as long as 10 business days to complete. (SAM registration procedures can be accessed at <a href="www.sam.gov">www.sam.gov</a> ) The person registering with SAM will be the designated E-Business Point of Contact, who can assign the people who will submit applications for the organization (your Authorized Organization Representatives). You must have a DUNS number to submit a SAM registration. In addition, you must renew your SAM registration once a year.  **If you do not have an EIN, the process can take up to 5 weeks.	D.
3.	If you do not currently have an ORI number*, submit a request for one at <a href="https://portal.cops.usdoi.gov/ORIRequest.aspx">https://portal.cops.usdoi.gov/ORIRequest.aspx</a> or through the COPS Office Response Center at <a href="https://scatter.aspx.gov/AREQuest.aspx">AssCops.Rc@usdoi.gov/ORIRequest.aspx</a> or through the COPS Office Response Center at <a href="https://scatter.aspx.gov/AREQUEst.aspx">AssCops.gov/ORIRequest.aspx</a> or 800-421-6770.  *The ORI Number consists of your state abbreviation followed by 5 digits/characters. Requests for an ORI number are processed up to 5 business days.	П

4.	Register with Grants_gov/Confirm registration. https://gophof.grants.gov/apply/register.laces It can take anywhere from a glee days to Zweeks for your registration to become active and for you to be able to submit an application.	п
5.	Obtain/Confirm Authorized Organization Representative (AOR) Role for rights to submit an application (SF-424). https://www.uzrants.cov/web/zrants/applicants/registration/authorize-roles.html Please contact the Grants gov helpdesk if you need assistance: 800-518-4726	n
6.	Register or update your organization's current contact and user information in the COPS Office Agency Portal. Refer to Agency Portal Grants Management User Manual for instructions.	D
	Law Enforcement Executive (LE)	L]
	Government Executive (GE)	П
7.	Set up e-Signatures via Agency Portal:	(1)
	Law Enforcement Executive (LE)	[1]
	Government Executive (GE)	13
8.	Add additional user accounts for individual(s) authorized to complete application in the Agency Portal.	1)
9.	Complete application package on Grants.gov for funding number: COPS-COMMUNITY-POLICING-DEVELOPMENT-MICROGRANTS-2020	n
10.	Upon receipt of an email from the COPS Office confirming successful submission of the SF-424 on Grants, gov, complete and submit the second part of the application, Attachment to the SF-424 on the COPS Office Online Application System.	n

### **Deal Breakers**

- Budget-related
  - Costshare
  - Cap on indirect
  - Limit on various categories
  - Award ceiling appropriate for proposed work
  - Unallowable costs
- Feasibility
  - Project period or earliest start date
  - Expected number of awards
  - Sufficient internal and administrative support

Funding Opportunity Title:	Suicide Prevention Resource Center
	(Short Title: SPRC)
Funding Opportunity Number:	SM-20-011
Due Date for Applications:	March 9, 2020
Estimated Total Available Funding:	\$7,586,977
Estimated Number of Awards:	1
Estimated Award Amount:	Up to \$7,586,977 per year
Cost Sharing/Match Required	No
Anticipated Project Start Date:	8/30/2020
Length of Project Period:	Up to 5 years
Eligible Applicants:	Domestic public and private non-profit entities.
	[See <u>Section III-1</u> for complete eligibility information.]

# READ AGAIN (AND AGAIN)

A proposal is a significant investment of time. You owe it to yourself to prepare and set yourself up for success by reading, and re-reading, and marking your solicitation several times. It is worth the effort to read for:

Purpose Compliance Structure

Pro Tip: Break out the markers!

You might find your entire printed solicitation marked up with highlighting. Try the tri-color approach and use a different color for noting important info for each type of info.

### READING FOR PURPOSE & PRIORITIES

- No matter how fabulous your project idea is, it MUST align with the purpose of the funder.
- Attention to detail will help you draft writing prompts for your narrative.
- Some solicitations will describe not only the purpose of the RFP but will also reference where this opportunity fits into the agency's greater goals. This is your cue to learn as much as you can about those goals and priorities and think of ways to demonstrate how your project complements the sponsor's purpose.
- You are looking for key words and phrases. Use these same words and phrases directly from the RFP to plan your project and sell your idea. Make notes and draft writing prompts using the solicitation language AND your project's goals, focus and activities.



### **NEA STRATEGIC PLAN IN BRIEF:**

### AN EXECUTIVE SUMMARY

#### MISSION STATEMENT

To strengthen the creative capacity of our communities by providing all Americans with diverse opportunities for arts participation.

#### VISION STATEMENT

A nation in which every American benefits from arts engagement, and every community recognizes and celebrates its aspirations and achievements through the arts.

#### STRATEGIC GOALS

Goal 1. Support Art that Meets the Highest

Objective 1.1 Honor and support artistic activities and traditions across the nation.

Description: The NEA naurishes, sustains, and elevales ortistic and cultural traditions throughout America. In addition to its grontmaking, strategic partnerships, and indership initiatives serving this objective, the agency awards two honorifics NEA National Heritage Followships and NEA Jazz Masters. Goal 2. Cultivate Public Engagement with and Access to, Various Forms of Excellent Art across the Nation

Objective 2.1 Provide opportunities for the America people to engage with the arts.

Description: The NEA creates opportunities, for the general public to participate in the cast as audiences through a variety of media. The opency supports public states of the cast of the cast of the cast public states are so all artistly disciplines. Leadership initiatives such as Blue Star Museums, the NEA Big Read, and Shohespeare in American Communities also serve the observables.

Objective 2.2 Provide opportunities for the American people to acquire knowledge and skills in the arts at all stages of life.

Description: The NEA Junds arts learning apportunities actors a spectrum of artifatic disciplines, learning artifatic disciplines, learning artifations, Projects sampt from live arts exents and type advantation companent, to standards-based arts education activities for K-72 attudents, and community wide approaches that realize a collective import through arts education, Stategie

### **Priorities**

Transportation is an integral part of every American's life. At the Department of Transportation, we believe in creating the safest, most efficient and modern transportation system in the world. Secretary Elaine L. Chao's three key priorities for the Department are Safety, Infrastructure, and Innovation.

# READING FOR PURPOSE & **PRIORITIES**

### **Review or Evaluation Criteria**

- Review criteria may include competitive preference or invitational priorities which require specific populations, services, or activities.
- Review criteria may be agency standard and/or solicitation specific. (NSF Broader Impacts & Intellectual Merit; NIH Innovation, Approach)
- Review criteria may include mandatory objectives or performance indicators (common in Dept. Of Labor and Education)
- Consider the point value assigned to the evaluation of various components, if applicable.

These priorities are:

Competitive Preference Priority 1 (0,

2, or 3 points).

Applications from Minority-Serving Institutions (MSIs) (as defined in this notice) or community colleges (as defined in this notice), whether as individual applicants or as part of a consortium of institutions of higher education (IHEs) (consortium) or a partnership between nonprofit educational organizations and IHEs (partnership).

An application from a consortium or partnership that has an MSI or a community college as the lead applicant will receive more points under this priority than applications in which the MSI or community college is a member of a consortium or partnership but not the lead applicant.

## READING FOR STRUCTURE & COMPLIANCE

- Structure vs. Compliance The next two sections may be a little difficult to differentiate, but they are separate.
  - Structure → proposal organization and format
  - Compliance → conditions on which funding (or even proposal review) is contingent
- Structural issues CAN be compliance issues. For example, a page limit description is informative about the structure, but failure to comply with the limit would be cause for a rejected proposal.
- When reading for compliance you are looking for requirements to which you are obligated, such as confirmation of institutional assurances and certifications, inclusion of required proposal documents and forms, and allowable or unallowable costs/activities.
- Examples of compliance issues are things we've previously mentioned: Deadline, inclusion of regulatory protections, inclusion of specified project components (standard review criteria headers, required letters) unallowable costs or failure to include a required partner.



### READING FOR STRUCTURE & COMPLIANCE

- Research is fundamentally about attention to detail. That goes double for proposal preparation!
- Competition is tight for funding (< 30% funding rate). There is no reason a proposal should ever be returned without review due to an omission or formatting error.
- Before you call a Program
   Officer with a question about formatting or structure, re-read the RFP.



Centers for Disease Control and Prevention

National Center for Injury Prevention and Control Extramural Research Program Office

Evaluating Practice-based Programs, Policies, and Practices from CDCs Rape Prevention and Education (RPE) Program: Expanding the Evidence to Prevent Sexual Violence

RFA-CE-20-001

TABLE OF CONTENTS

#### Part 1. Overview Information

Key Dates

Required Application Instructions

**Executive Summary** 

#### Part 2. Full Text

Section I. Funding Opportunity Description

Section II. Award Information

Section III. Eligibility Information

Section IV. Application and Submission Information

Section V. Application Review Information

Section VI. Award Administration Information

Section VII. Agency Contacts

Section VIII. Other Information

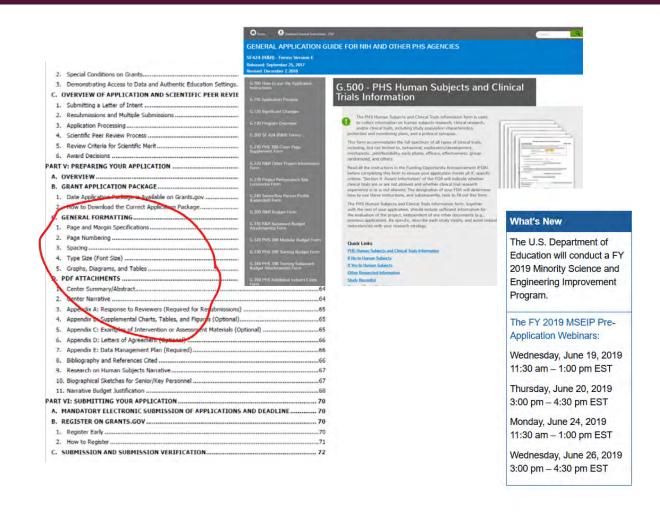
#### Table of Contents

PART	I: OVERVIEW AND GENERAL REQUIREMENTS	
A.	INTRODUCTION	
1.	Technical Assistance for Applicants	
В.	GENERAL REQUIREMENTS	
1.	Student Education Outcomes	
2.	Authentic Education Settings	
C.	APPLICANT REQUIREMENTS	
1.	Eligible Applicants	
2.	The Principal Investigator and Authorized Organization Representative	
3.	Common Applicant Questions	
D.	PDF AWARD REQUIREMENTS	
E.	READING THE REQUEST FOR APPLICATIONS	
1.	Requirements	
2.	Recommendations for a Strong Application	/
PART	TI- R&D CENTER REQUIREMENTS	
A.	GENERAL REQUIREMENTS FOR ALL R&D CENTER APPLICATIONS	
1.	Requirements for the Focused Program of Research	
2.	Requirements for Other Center Activities	
3.	Management and Institutional Resources	
4.	Personnel	
5.	Dissemination	
PART	III: R&D CENTER TOPIC REQUIREMENTS	
A.	APPLYING TO AN R&D CENTER TOPIC	
1.	Improving Education Outcomes for Disadvantaged Students in Choice Schools	1
2.	Improving Rural Education	2
3.	Writing in Secondary Schools	3
4.	Exploring Science Teaching in Elementary School Classrooms	4
	IV: COMPETITION REGULATIONS AND REVIEW CRITERIA	
A.	FUNDING MECHANISMS AND RESTRICTIONS	
1.	Mechanism of Support	5
2.	Funding Available	5
3.	Cooperative Agreements	5
4.	Special Considerations for Budget Expenses	5
	Program Authority	
6.	Applicable Regulations	5
В.	ADDITIONAL AWARD REQUIREMENTS	57
4	and the state of t	-

For awards beginning in FY 2018 Corrected version posted June 21, 2017 Education Research and Development Center, i

## READING FOR STRUCTURE & COMPLIANCE

- The solicitation will provide explicit instructions on what proposal components make up the full proposal package
   AND how the proposal must be formatted.
- Mark any notes in your solicitation pertaining to the page limits, organization of content, required sections, forms, and supplementary documents. Make notes of elements for which you must seek additional information in the agency guidance. Be consistent with the agency preferences for titles and headers and numbering/lettering.
- Pay attention to instructions for proposal submission method and agency contacts. Some announcements include notices of upcoming educational programs about the opportunity. Make note of any upcoming conferences and webinars, links to archived presentations, or Q&A information.



### DRAFTING YOUR OUTLINES & CHECKLISTS

Using the solicitation as an organizational template ensures your proposal presents the right information, in the right order and with the right level of detail expected.

### Consider preparing different types of useful documents:

- I. Timeline to keep progress on-track
- 2. Checklists for the administrative processes related to submission
- 3. Checklists to account for each document, attachment, or component of the full proposal
- 4. Outlines for the more complex portions (primarily the Project Description/Research Strategy/Narrative.)

\*Don't necessarily rely on prepared checklists from other sources. They may not be specific to the solicitation and/or they may be out of date!

## "ADMINISTRATIVE" & "PACKAGING"

### FW-HTR Planning Grant Proposal Checklist

- 1. Cover Sheet populated in Fastlane
  - Title: must begin with FW-HTF-P, followed by a colon and the title of the project (i.e. FW-HTF-P: Title).
  - Up to 4 Co-Is named only
- 2. Summary -entered into Fastlane directly (1 page max):
  - a. Overview
  - b. Intellectual Merit
  - c. Broader Impacts
- 3. Project Budget: (must include funds for travel to annual meeting)
  - \$150K max request
  - 1 year max performance period
- 4. Budget Justification: 3 pages max
- 5. Project Description: 10 pages max for planning proposal
  - Address specifically:
    - Work Context addressing:
      - Future Technologies,
      - future workers,
      - future work
      - ID of partnerships with industry, stakeholders, communities
    - Integrative Research:
      - Describe quantifiable measures of convergent research
      - Use specific mechanisms, activities
    - o Methods, Methods, Metrics

#### CITECILEIGI

#### I. Administrative Checklist:

Task	Target Date	Responsible Party
1. PI and Submitting ORG notification		
2. OSP ticket created		
3. Creation of package in Cayuse		
4. Final read/edit of narrative drafts		
5. Budget Approval/Internal Approval Sheet signed		
6. Completion of required budget and other forms (in		
Cayuse)		
7. Formatting, naming, combining, converting, and		
upload of ALL final proposal components (list below) to		
OSP portal AND Cayuse submission platform		
8. Final PI approval to submit to OSP	Upon OSP review	
	and approval	


#### II. Proposal Components Checklist:

Component	Draft 1 target	Final ready
1. 5-page narrative (12 pt. font, 1-inch margins) with 8		
narrative elements.		
2a. Appendix i: Regional Assets (list with descriptions; no page		
limit provided)		
2b. Appendix ii: Industry Leadership (list with description of		
previous engagement with labor < 3 months and role to be		
played in consortia; also 1-page description of "private-sector		
engagement strategy"		
2c. Appendix iii: Sustainability (2-pages with plan beyond ARP		
funding)		
2d. Appendix iv: Equity (draft plan, 2-pages for sharing		
benefits among all impacted)		

## CREATING BIG PICTURE AND TASK CHECKLISTS

Create a checklist to account for each document, attachment, or component of the full proposal.

- Note the name of the document, any naming conventions, page limits, numbering, font, size
- Refer to the solicitation AND agency guidance if necessary.
- You want to include anything relevant to the various documents or attachments.
- Don't forget to make notes for your budget!
- Create tools for managing info from other contributors.



## THE NARRATIVE COMPONENTS OUTLINE



#### EDA Good Jobs Challenge

#### I, Project Description and Overview

1a: Executive Summary

- title
  - Paving the Way Toward Industry 4.0 in Mississippi
- · identification of sectoral partnership as type
- summary of need, goals, and activities vision (250 words)
  - We propose to "shore up" an existing (loosely organized) sectoral partnership, coordinated through MSU, of regional employers and service providers by linking and coordinating activities to help workers, employers, and the region.......
  - Enhancing resilience through diversification of knowledge within Mississippi's advanced manufacturing sector, training a workforce skilled in technology and problem-solving paving the way toward industry 4.0 in Mississippi

1b: description of backbone organization

- . MSU in general; ACI and CAVS-E specifically
- Our relationship and history as a regional <u>leader</u>—land grant university; capacity to lead and impact.
   Why we are the right choice among our partners to be the backbone org.
  - MSU already does many of the things a Backbone org does.

#### II. Leadership, Employers, Partners, Stakeholders

2a.: Employer Leadership and Commitments

- This section should define who the employer partners are, why they were selected (NEED and OPPORTUNITY), explanation of any previous successful relationships (maybe make this a table with some identifying characteristics – number of employees, regional info, open jobs, projected openings, etc.)
  - Nissan Fusion Furniture ?? Will define after 17/9 meeting. Need to understand the needs.

#### NSF 21-505 Solicitation Analysis/Project Description Outline

For NSPARC

Preliminary Proposal (January 7, 2021 via Fastlane/Research.gov)

Project Description - 10 pages max

Title MUST be formatted to identify the purpose: The project title must be concise and include the primary Mid-scale RI-1 purpose of the proposal, e.g., "Mid-scale RI-1 (M1:IP): TITLE" or "Mid-scale RI-1 (M1:DP): TITLE". Consortium projects must also be identified in the title.

#### Introduction

- A statement on which of the categories (Implementation or Design) of Mid-scale RI-1 is most appropriate for this proposal as the first sentence.
  - Follow up with the "why" this track is appropriate.
- What is your "wow" statement? Summarize who benefits directly from this and how is it
  immediately integrated with NSF's mandate and "big idea" priority to grow US research
  capabilities and increase global competitiveness by improving research training and
  capacity
  - Introduce that we represent an EPSCoR jurisdiction and speak to the fact that our jurisdictional capabilities are not as advanced as those generally available to the US research community. (must support with data/citations)
- Why are we seeking this support as an institution/consortium? What makes us particularly
  equipped or suited to lead this effort? link to above we are doing this because as a RI
  research institution we have greatest platform and capacity to reach this community or
  whatever is NSPARC's reason)
- Describe any project-related activities that are anticipated to have significant environmental and/or cultural impacts should be noted at the beginning of the Project Description.
  - You should immediately define the "community" you will impact and which will benefit from shared use of the proposed infrastructure. Use this space also to speak to the diversity and inclusion elements of this community, as well, and the use of the infrastructure to "prepare the next generation of scientific workforce" and broader audiences.
  - Why is there a "high level of community support" for this work and how is that known/demonstrated?
  - What are the specific overall research questions/objectives? Are there education objectives? Outreach objectives, too? How are these objectives fied to the goal of fulfilling a "community-defined" need to enable researchers to be competitive in a global environment?

#### I. Identification of Needs/review of literature

Following on to the previous section with more depth and specificity. What needs are
there for the proposed infrastructure? How is that measured and/or known? Why do you
think the activities proposed will meet these needs? How will you know the needs are
met (by what metric will you evaluate success?)

### CREATING A FRAMEWORK

- Should be solicitation specific!!!
- Create the structure (margins, fonts, spacing) and headers or sections (including subheadings) with appropriately corresponding numbers/letters – per RFP instructions.
- Within each section, put bullets summarizing what must be included AND paste important notes or phrases. I highlight these or put in marginal notes.
- Within each section, add prompts for questions to answer or where to get info (baseline data, literature/citations for justification), and/or note where an image or graphic representation might be useful or required.

## **CREATING OUTLINE & PROMPTS**

Create an outline for the more complex portions (Project Description/Narrative)

- Include specific headers, sections, numbering, or other prescribed content for the narrative from the solicitation.
- I prepare this document in the exact format required for each component of each project so I can use them as the working drafts.
- Include writing prompts based on the review criteria, proposed goals and objectives, and solicitation structural guidance.

MAX Z pages
\*Plans must include each header (2-5) but prompts are examples only and not all projects will require info for

1. Introduction

The research project described in this data management plan (DMP) ...... (purpose of data or how data informs the

### goals of the project)

The types of data generated and/or used in this project include ...

- What type of data will be produced?
- How will data be collected? In what formats? Will it be reproducible? What would happen if it got lost or became unusable later?
- How much data will it be, and at what growth rate? How often will it change? Are there tools or software needed to create/process/visualize the data?
- Will you use pre-existing data? From where?

The plan for organizing, documentation and interaction and enteraction and reproducibility of the plan for organizing, documenting, and using descriptive metadata to assure quality control and reproducibility.

 What standards will be used for documentation and metadata? of these data include ...

- What is the project and data documentation format/standard?
- What directory and file naming convention will be used?
- What project and data identifiers will be assigned?
- Is there a community standard for metadata sharing/integration?

 use data have the following access and ownership concerns ...
 What steps will be taken to protect privacy, security, confidentiality, intellectual property or other rights? Does your data have any access concerns? Describe the process someone would take to access your data. 4. Data Access and Intellectual Property The data have the following access and ownership concerns ...

- Any special privacy or security requirements (e.g., personal data, high-security data)? Who controls it (e.g., Pl, student, lab, University, funder)?
- Any embargo periods to uphold?

 If you allow others to reuse your data, how will the data be discovered and shared? The data will be released for sharing in the following way ...

- Any sharing requirements (e.g., funder data sharing policy)? Audience for reuse? Who will use it now? Who will use it later?
  - When will I publish it and where?
- Tools/software needed to work with data?

- The data will be preserved and archived in the following ways ... How will the data be archived for preservation and long-term access?

  - How long should it be retained (e.g., 3-5 years, 10-20 years, permanently)? Are there data archives that my data is appropriate for (subject-based? Or institutional)?

### The NSF Education Plan

(for inclusion in both standard\* and CAREER proposals) \*as required by FOA

- Headers and content to address in your Ed. Plan: (view as a "proposal within a proposal") Challenge/need/motivation for your education activities (demonstrate need for your
- 2. Education goals with measurable objectives
- 3. Previous success and similar (education) outcomes
- 4. Plan: Describe your planned education activities and include the following:
- a. Promoting teaching, training and learning strongly encourages inclusion of undergrad students (ex: mentoring, course development, supplementary activities)
- b. Broadening participation of underrepresented groups (ex: outreach, strategic
- c. Enhancing the infrastructure for education (ex: training, cross-disc. Collaboration, etc.) 5. Plan for evaluating education activities
- 6. Disseminating your education results 7. Plan for sustaining education activities
- OR.....you may wish to incorporate your education plan THROUGHOUT your proposal like this:
- Results from Prior NSF Support
- Objectives and Significance
- 3. Relationship to the Current State of Knowledge in the Field
- 4. Relationship of the planned research activities to the current state of knowledge
- 5. Relationship of the planned educational activities to the current state of knowledge
- 7. Plan for Educational Activities 8. Project Timeline and Milestones
- Relation to the PI's Career Goals, Job Responsibilities, and Institutional Goals
- 10. Summary of Prior Research and Educational Accomplishments
- 11. Impact of the Proposed Research and Educational Activities

## WRITEYOUR PROPOSAL!

- Now it is up to you and your team to "fill in the content" of your outlines with many, many drafts and iterations!
- Don't forget to use a checklist for the administrative tasks and steps associated with submission!
- Good luck!



#### Proposal Packaging and Submission Checklist:

These steps are for proposal SUBMISSION. If you have questions or if you need assistance with project development, please contact Proposal Services at <u>development@osp.msstate.edu</u>,

✓ OSP Service Request Portal Ticket

PI or designee should initiate a "Proposal Submission Request" via https://www.osp.msstate.edu/servicerequestportal/

√ Agency Submission Platform Registration (if applicable)

PI(s) and Key Project Personnel must be registered with the appropriate agency (NSF Research.gov/ NIH <u>eRA</u> Commons, Complete and submit this form to OSP:

https://www.osp.msstate.edu/forms/pdfs/FastLaneRegistration.pdf

- Create proposal package in submission portal (For example, Cayuse, Research.gov, etc., if applicable).
  Pl or designee should initiate a package at the appropriate platform for submitting the proposal. Most non-NSF federal projects will be submitted via Cayuse.
  https://www.usp.mssfate.edu/cayuse/
- Responsible Conduct of Research / Financial Conflict of Interest Disclosure Requirements All Key Personnel should be up to date with training in RCR and FCOI as required by the funding agency to which the proposal is submitted. See info at the Office of Research Compliance to check status and enroll/Complete training: https://www.orc.msstate.edu/training/
- ✓ Internal Approval Sheet (IAS) http://osp.msstate.edu/forms/

IAS must be completed and signed by all investigators, appropriate dept. heads, and deans of all investigators. Cost share, if applicable, should be noted and approved as instructed on the IAS. OSP will not submit a proposal without a completed IAS.

✓ Budget and Budget Narrative Justification

Budget should be prepared in either the required agency forms OR for internal budget only, provided in Excel format; Narrative Budget Justification should follow solicitation instructions. If a CHILD ACCOUNT is requested on the IAS, a budget must be provided for the child account.

√ Complete Proposal Text

All narrative sections, attachments and supplemental documents per the solicitation/guidance, such as facilities and Other Resources, Data Management Plan, Abstract/Specific Aims, Letters of Support, Memos of Agreement, and Biographical Sketches of ALL project personnel, as applicable for the FOA. These should be titled and files named per solicitation instructions and uploaded into the submission platform. For content uploaded directly via email portal, please provide the full text to OSP for filing.

✓ Subaward Recipient information

The following should be provided for each named subrecipient:

- Completed Subrecipient Commitment Form
- . Letter of Collaboration signed by authorized representative
- Scope of Work
- Detailed Budget and Justification
- Indirect Cost Rate Agreement (if included in the budget)
- · All required forms per solicitation biosketches, management plans, facilities, etc.)

# QUESTIONS?

Cassie McGee
Special Projects Grant Coordinator
Mississippi Agriculture and Forestry Experiment Station
662-325-4821
211G Bost Extension Center
cassie.mcgee@msstate.edu

